

# Table of Contents

# All About the Alphabet

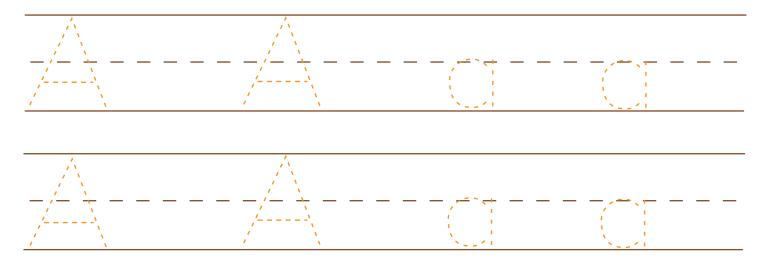
Reading Alphabet Fun: A Reading Alphabet Fun: B Reading Alphabet Fun: C Reading Alphabet Fun: D Reading Alphabet Fun: E Reading Alphabet Fun: F Reading Alphabet Fun: G Reading Alphabet Fun: H Reading Alphabet Fun: I Reading Alphabet Fun: J Reading Alphabet Fun: K Reading Alphabet Fun: L Reading Alphabet Fun: M Reading Alphabet Fun: N Reading Alphabet Fun: O Reading Alphabet Fun: P Reading Alphabet Fun: Q Reading Alphabet Fun: R Reading Alphabet Fun: S Reading Alphabet Fun: T Reading Alphabet Fun: U Reading Alphabet Fun: V Reading Alphabet Fun: W Reading Alphabet Fun: X Reading Alphabet Fun: Y Reading Alphabet Fun: Z

Certificate of Completion

Want more workbooks? Join Education.com Plus to save time and money. http://www.education.com/education-plus/



Trace the dotted lines on the letter A. Then write your own A next to it! Repeat.



Write the letter **a** in the space below. at can dn

Circle all the letter **a**'s in the words below.

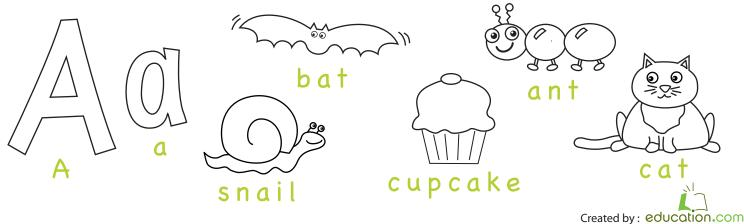
am

and

dre

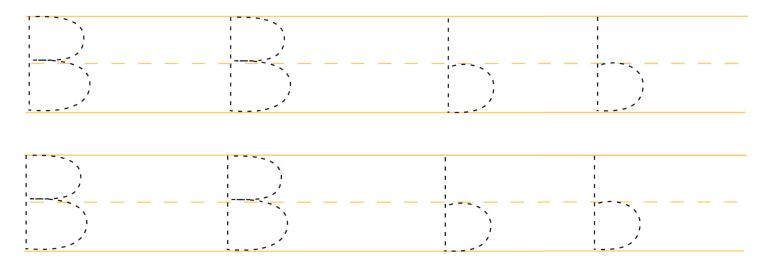
www.education.com/worksheets

All these objects have the letter **a** in their name. Circle the **a** in the name, then color in the object.






Trace the dotted lines on the letter **B**. Then write your own **B** next to it! Repeat.




Write the letter b in the space below.Circle all the letter b's in the words below.beebatbadbestbadbestlabcab

All these objects have the letter **b** in their name. Circle the **b** in the name, then color in the object.





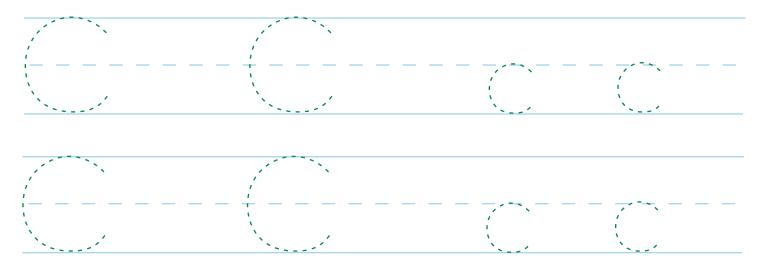


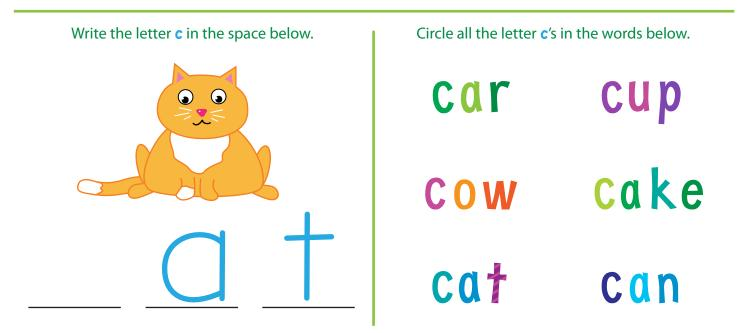


boat Created by : education.com www.education.com/worksheets




#### Trace the dotted lines on the letter C. Then write your own C next to it! Repeat.





All these objects have the letter **c** in their name. Circle the **c** in the name, then color in the object.





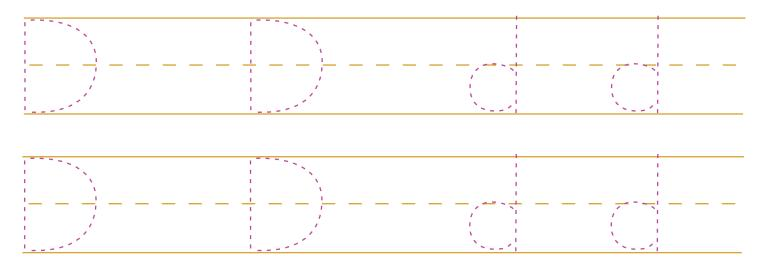


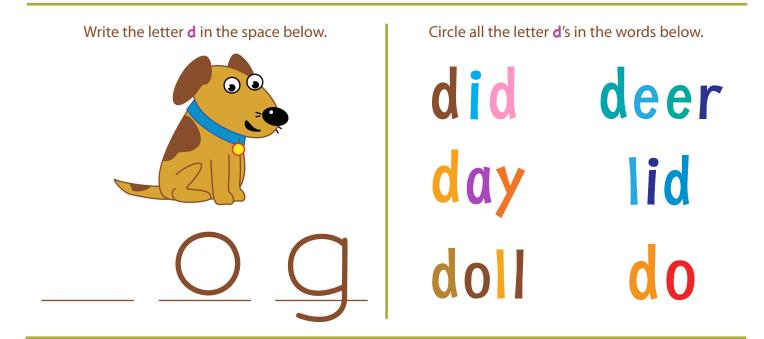


Created by : education.com www.education.com/worksheets




Trace the dotted lines on the letter **D**. Then write your own **D** next to it! Repeat.





All these objects have the letter **d** in their name. Circle the **d** in the name, then color in the object.









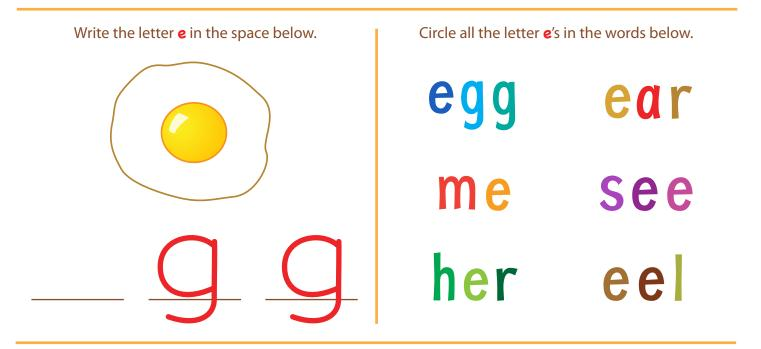





Trace the dotted lines on the letter **E**. Then write your own **E** next to it! Repeat.



1 C	1		
And the second s	in the second		
		Provide States and States	No. The second second
		(	
1	1		
Manager and the second se	All and a second se	N-22	N 2 2 2 2



All these objects have the letter **e** in their name. Circle the **e** in the name, then color in the object.



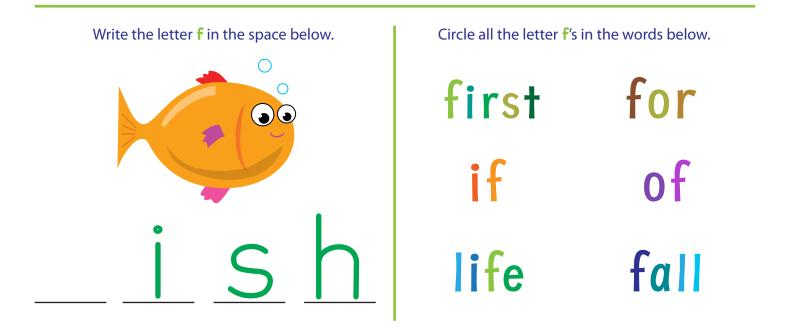
www.education.com/worksheets



Trace the dotted lines on the letter **F**. Then write your own **F** next to it! Repeat.

	 	177	177
	1	1	1
	1		
I       I       I         I       I       I         I       I       I         I       I       I         I       I       I         I       I       I	 	<u>i</u>	i
	1		
			1
1 1 1	1	1	1
	1	1	1

<ul> <li>I</li> </ul>	1 Contraction of the second		1
<ul> <li>Local Annual A Annual Annual Annual Annual Annual Annua</li> </ul>	1	1	1
- L	1	1	1
1 C	1	1	1
	the second se		<u></u>
- I	1	1	1
<ul> <li>Figure 1</li> </ul>	1	1	1
<ul> <li>The second se </li> </ul>	1	1	1
- F	1	1	1
1 C	1	1	1



All these objects have the letter **f** in their name. Circle the **f** in the name, then color in the object.







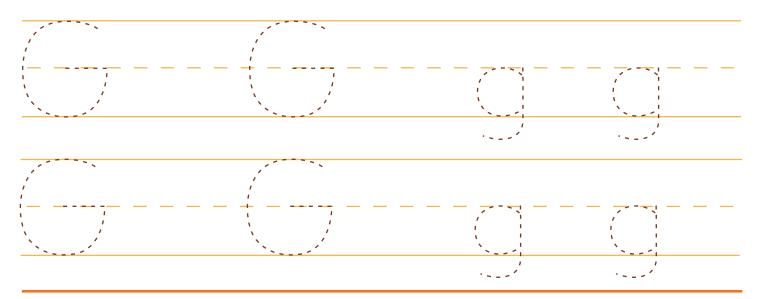
frog




Created by : education.com www.education.com/worksheets



Trace the dotted lines on the letter G. Then write your own G next to it! Repeat.



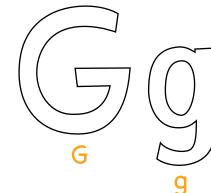
Write the letter **g** in the space below.




Circle all the letter **g**'s in the words below.



All these objects have the letter **g** in their name. Circle the **g** in the name, then color in the object.







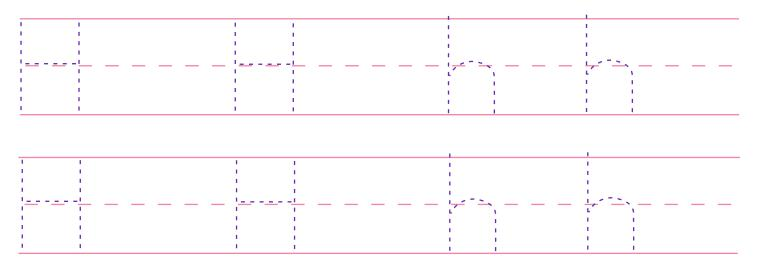
grasshopper







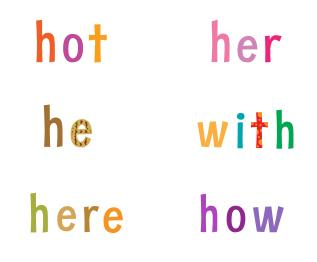
Trace the dotted lines on the letter **H**. Then write your own **H** next to it! Repeat.




Write the letter **h** in the space below.



Circle all the letter **h**'s in the words below.



All these objects have the letter **h** in their name. Circle the **h** in the name, then color in the object.



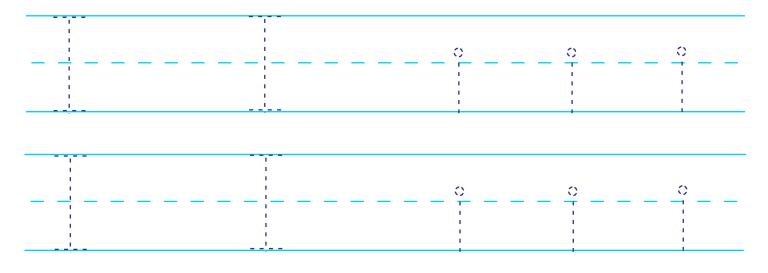


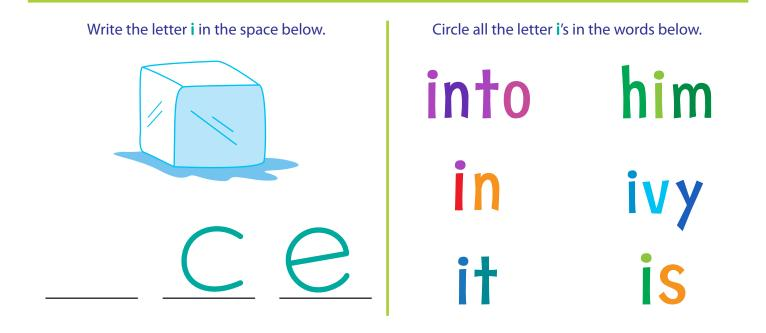
house



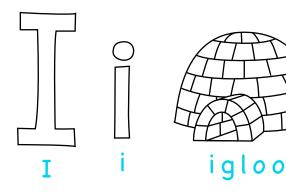


Trace the dotted lines on the letter I. Then write your own I next to it! Repeat.





All these objects have the letter **i** in their name. Circle the **i** in the name, then color in the object.





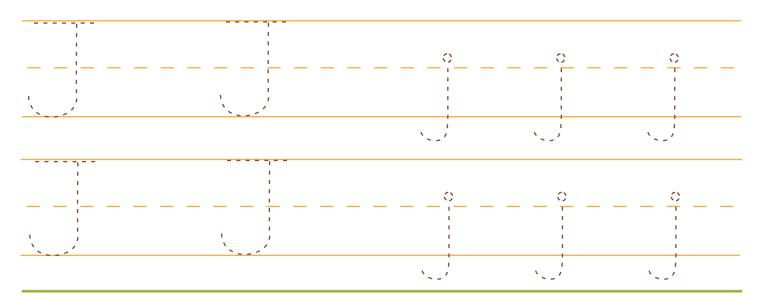
cream




island Created by : education.com www.education.com/worksheets



Trace the dotted lines on the letter **J**. Then write your own **J** next to it! Repeat.




Write the letter **j** in the space below.



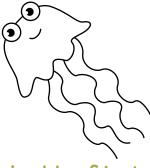
Circle all the letter j's in the words below.



All these objects have the letter **j** in their name. Circle the **j** in the name, then color in the object.







jellyfish

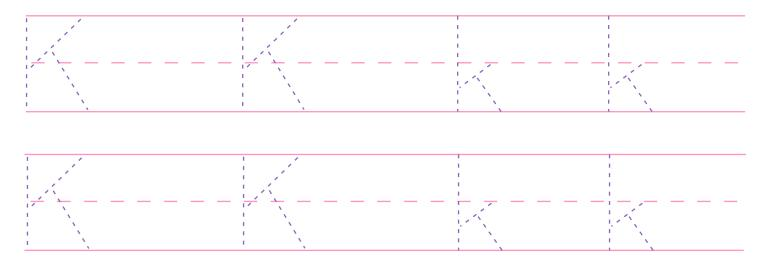


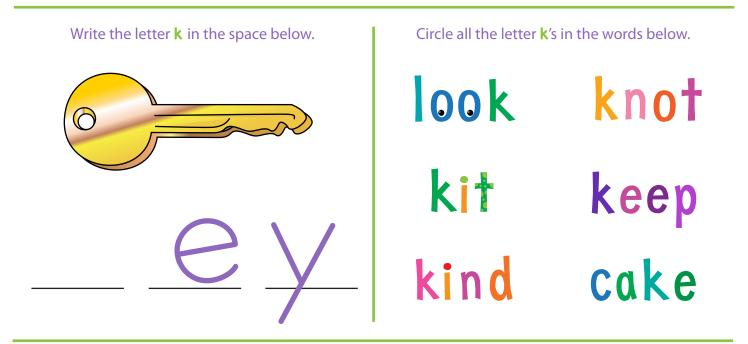
jam







# Trace the dotted lines on the letter **K**. Then write your own **K** next to it! Repeat.





All these objects have the letter **k** in their name. Circle the **k** in the name, then color in the object.







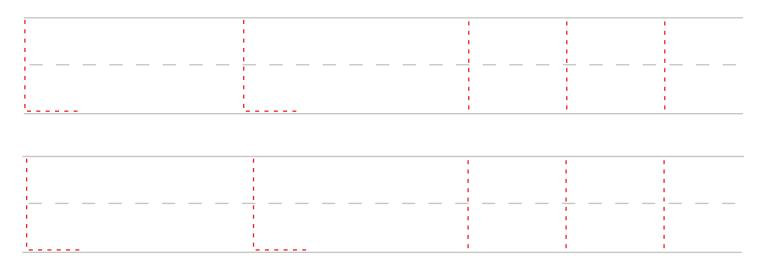


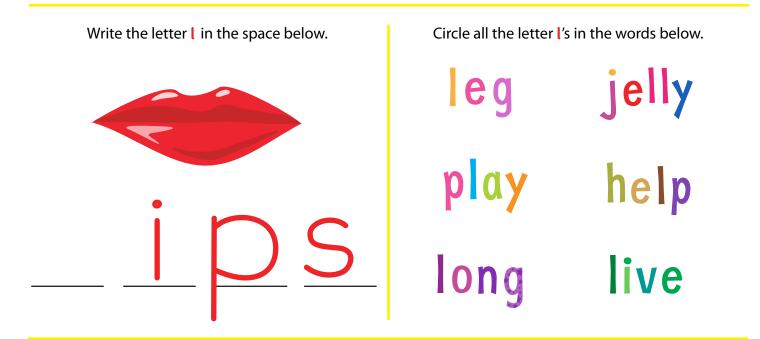


Created by : education.com www.education.com/worksheets

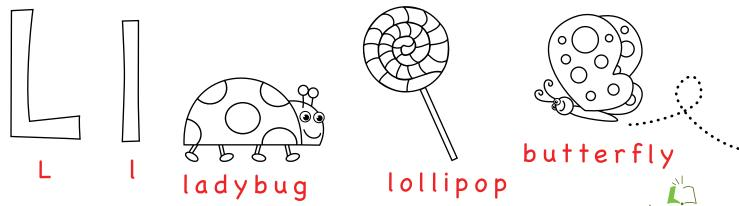


Trace the dotted lines on the letter L. Then write your own L next to it! Repeat.



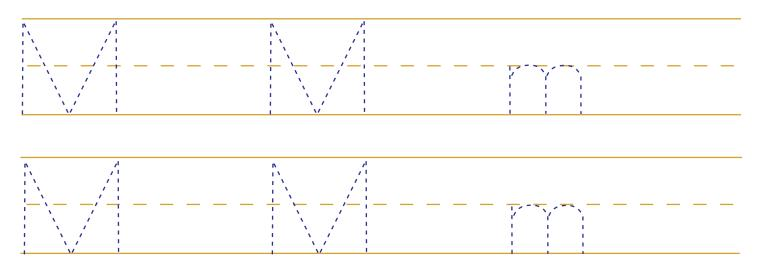


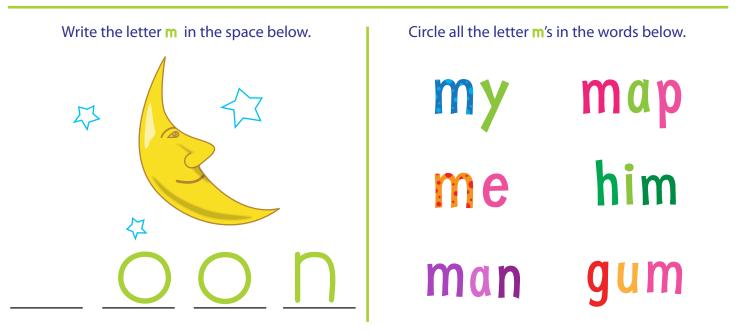
All these objects have the letter | in their name. Circle the | in the name, then color in the object.






#### Trace the dotted lines on the letter M. Then write your own M next to it! Repeat.





All these objects have the letter **m** in their name. Circle the **m** in the name, then color in the object.





monster



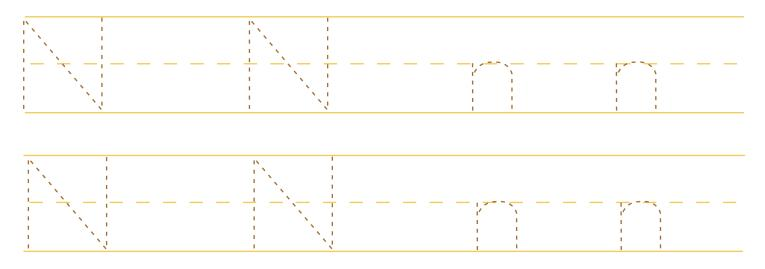
mouse

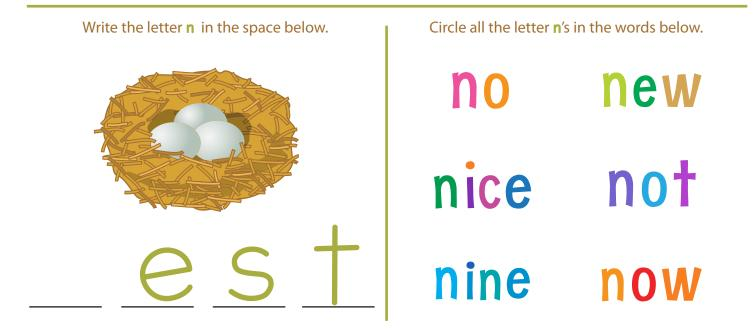







Trace the dotted lines on the letter **N**. Then write your own **N** next to it! Repeat.

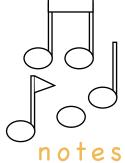





All these objects have the letter **n** in their name. Circle the **n** in the name, then color in the object.





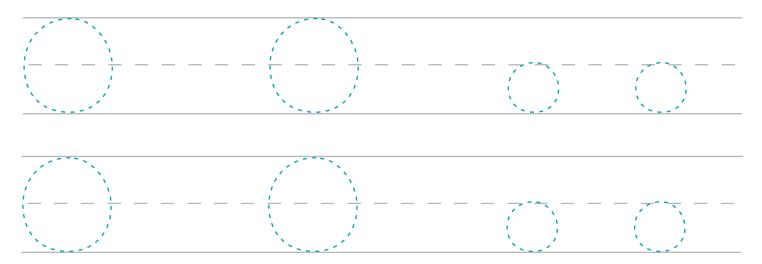








Trace the dotted lines on the letter O. Then write your own O next to it! Repeat.



 Write the letter o in the space below.
 Circle all the letter o's in the words below.

 Image: Circle all the letter o's in the words below.
 Image: Circle all the letter o's in the words below.

 Image: Circle all the letter o's in the words below.
 Image: Circle all the letter o's in the words below.

 Image: Circle all the letter o's in the words below.
 Image: Circle all the letter o's in the words below.

 Image: Circle all the letter o's in the words below.
 Image: Circle all the letter o's in the words below.

 Image: Circle all the letter o's in the words below.
 Image: Circle all the letter o's in the words below.

 Image: Circle all the letter o's in the words below.
 Image: Circle all the letter o's in the words below.

 Image: Circle all the letter o's in the words below.
 Image: Circle all the letter o's in the words below.

 Image: Circle all the letter o's in the words below.
 Image: Circle all the letter o's in the words below.

 Image: Circle all the letter o's in the words below.
 Image: Circle all the letter o's in the words below.

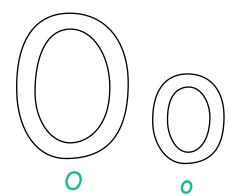
 Image: Circle all the letter o's in the words below.
 Image: Circle all the letter o's in the words below.

 Image: Circle all the letter o's in the words below.
 Image: Circle all the letter o's in the words below.

 Image: Circle all the letter o's in the words below.
 Image: Circle all the letter o's in the words below.


 Image: Circle all the

All these objects have the letter o in their name. Circle the o in the name, then color in the object.





open

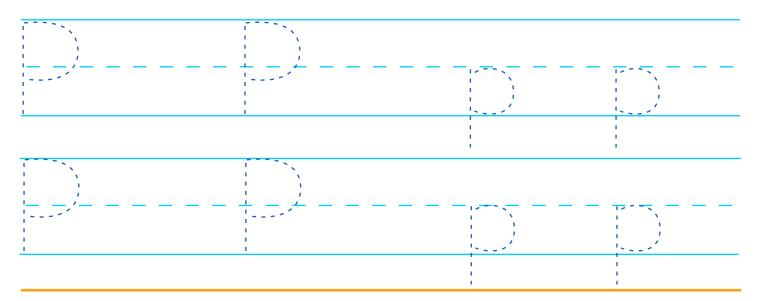





Created by : education.com www.education.com/worksheets



Trace the dotted lines on the letter P. Then write your own P next to it! Repeat.



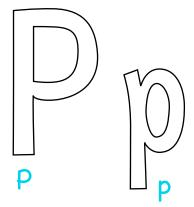
Write the letter **p** in the space below.




Circle all the letter **p**'s in the words below.



All these objects have the letter **p** in their name. Circle the **p** in the name, then color in the object.







pie

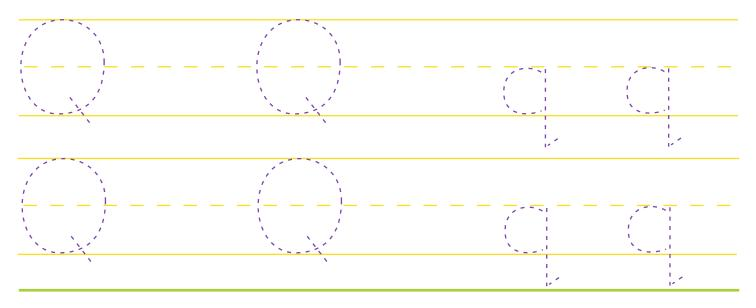




Created by : education.com www.education.com/worksheets



Trace the dotted lines on the letter Q. Then write your own Q next to it! Repeat.




Write the letter **q** in the space below.

Circle all the letter **q**'s in the words below.



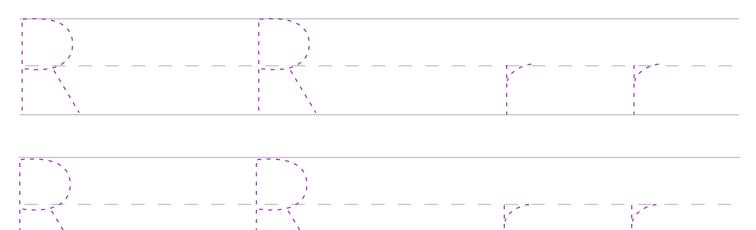
All these objects have the letter **q** in their name. Circle the **q** in the name, then color in the object.

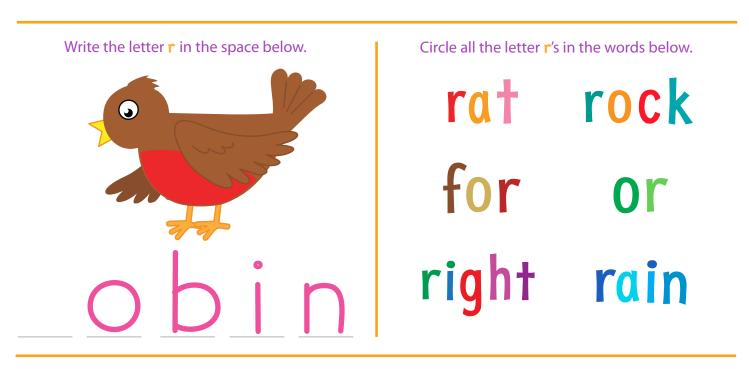


www.education.com/worksheets




Trace the dotted lines on the letter **R**. Then write your own **R** next to it! Repeat.






All these objects have the letter **r** in their name. Circle the **r** in the name, then color in the object.



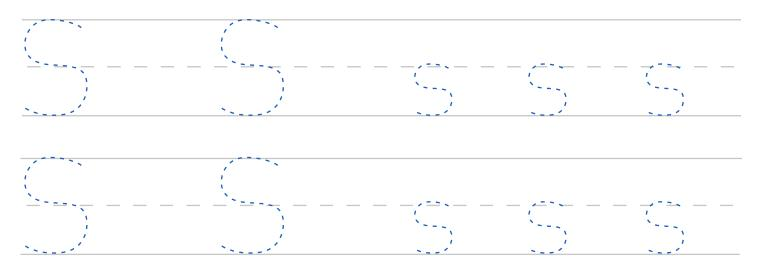


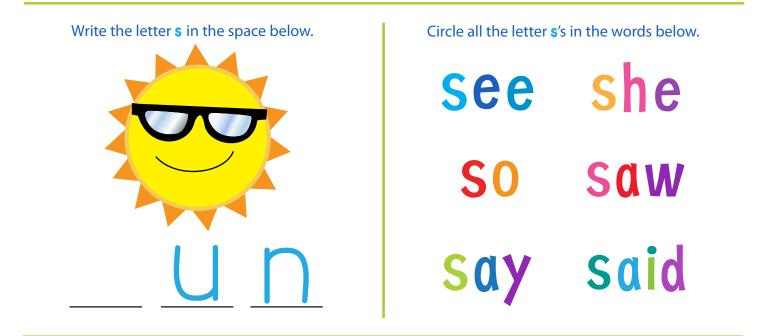




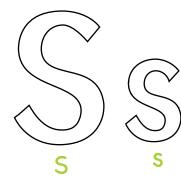


### Trace the dotted lines on the letter **S**. Then write your own **S** next to it! Repeat.






All these objects have the letter **s** in their name. Circle the **s** in the name, then color in the object.









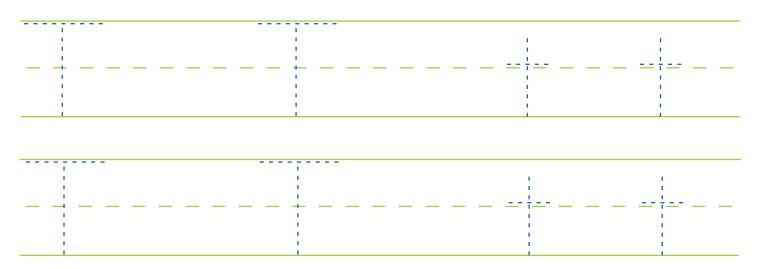


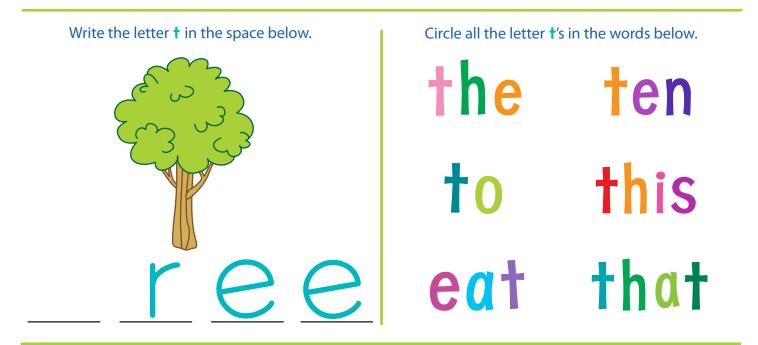
Created by : education.com www.education.com/worksheets

Copyright 2010-2011 Education.com

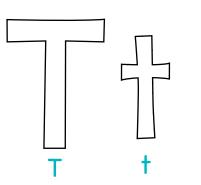


Trace the dotted lines on the letter **T**. Then write your own **T** next to it! Repeat.





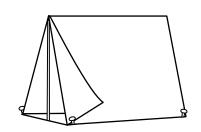
All these objects have the letter **†** in their name. Circle the **†** in the name, then color in the object.







monster

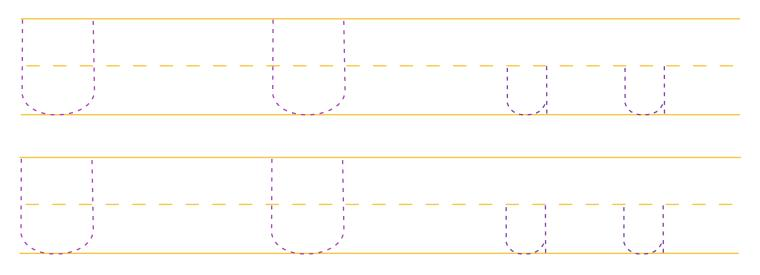


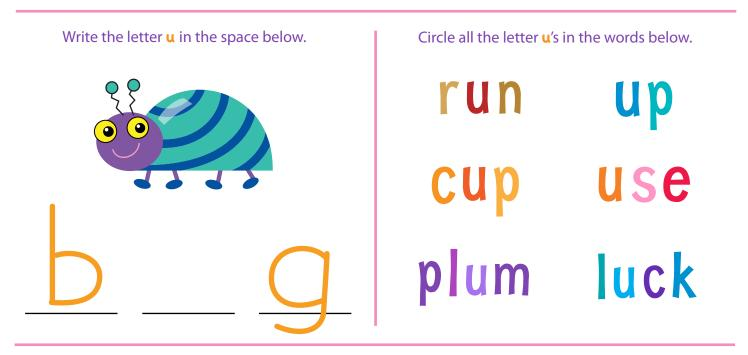
tent



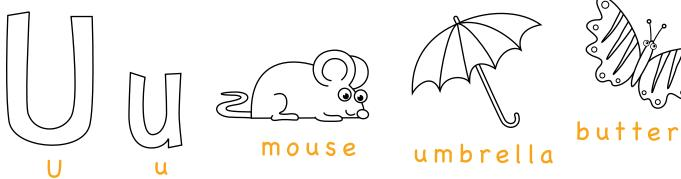


#### Trace the dotted lines on the letter U. Then write your own U next to it! Repeat.





All these objects have the letter **u** in their name. Circle the **u** in the name, then color in the object.

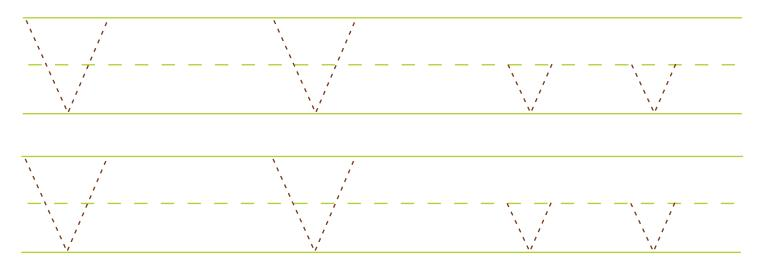


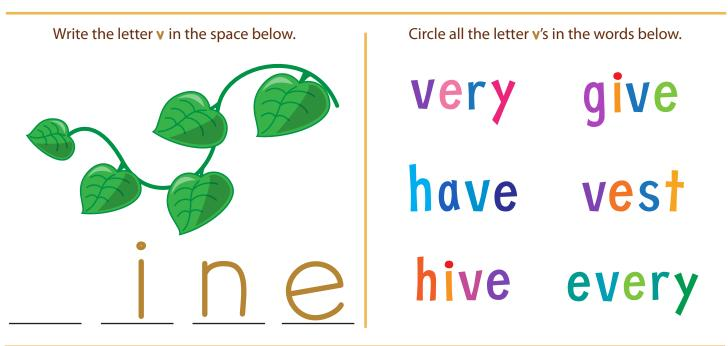


ly





Trace the dotted lines on the letter **V**. Then write your own **V** next to it! Repeat.






All these objects have the letter **v** in their name. Circle the **v** in the name, then color in the object.






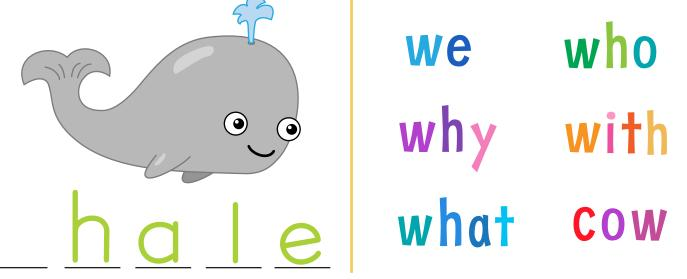


Created by : education.com www.education.com/worksheets



Trace the dotted lines on the letter W. Then write your own W next to it! Repeat.






All these objects have the letter w in their name. Circle the w in the name, then color in the object.









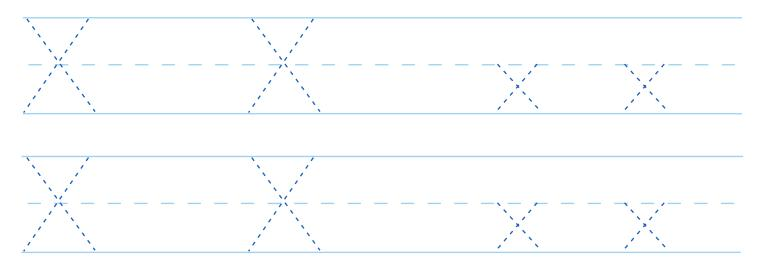
Created by : education.com www.education.com/worksheets

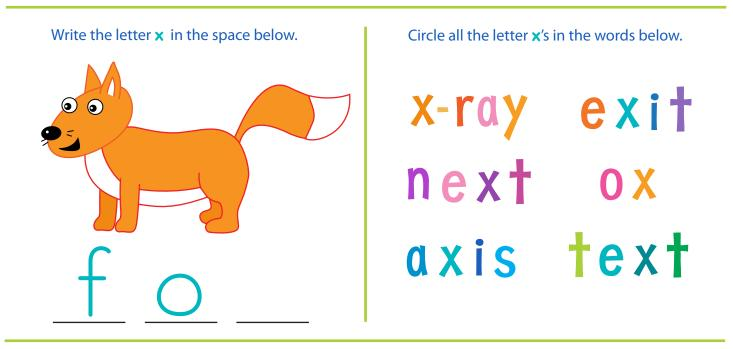
bow

Copyright 2010-2011 Education.com

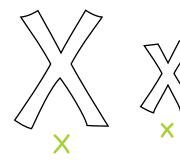


# Trace the dotted lines on the letter X. Then write your own X next to it! Repeat.



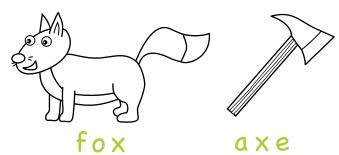


All these objects have the letter **x** in their name. Circle the **x** in the name, then color in the object.





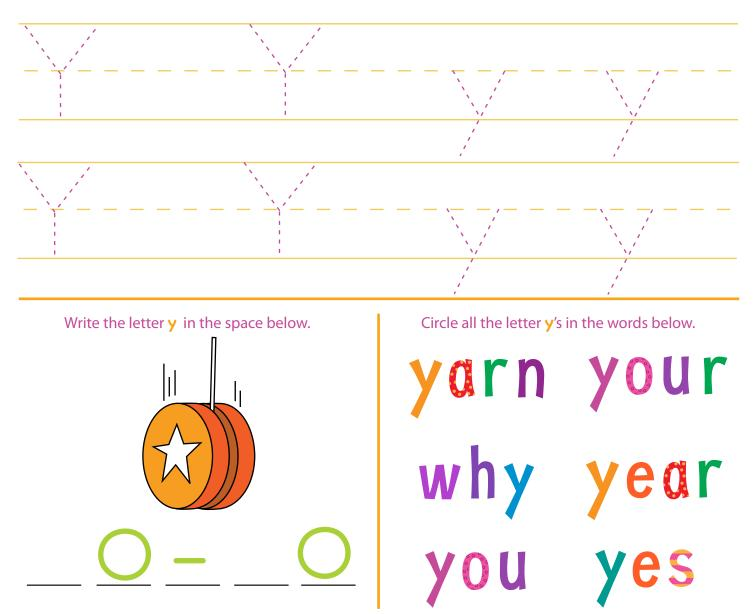
box



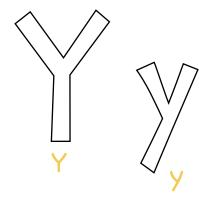
Created by : education.com www.education.com/worksheets




Trace the dotted lines on the letter **Y**. Then write your own **Y** next to it! Repeat.



All these objects have the letter **y** in their name. Circle the **y** in the name, then color in the object.





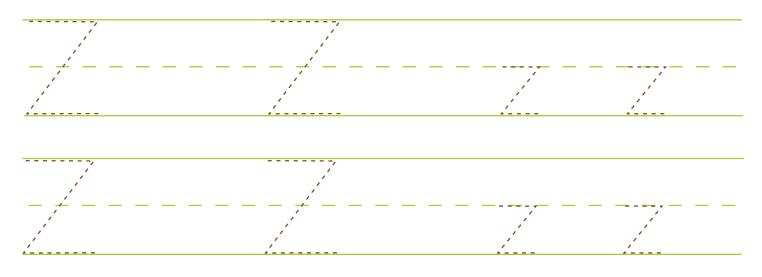




Created by : education.com www.education.com/worksheets



Trace the dotted lines on the letter Z. Then write your own Z next to it! Repeat.



Write the letter **z** in the space below.




Ζ

Circle all the letter **z**'s in the words below.

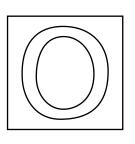
size zoom zebra maze zoo zipper

All these objects have the letter **z** in their name. Circle the **z** in the name, then color in the object.





zinnia



zero



Created by : education.com www.education.com/worksheets

